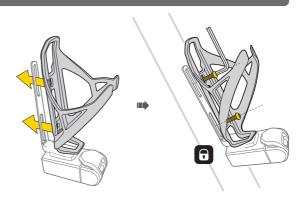


HOW TO INSTALL ON BIKE



CAGE COMPATIBILITY

Ninja T is only compatible with cages that have a distance of 42 mm or less between lower mounting both hole centerline and bottom of bottle cage

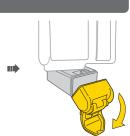


HOW TO OPEN THE CASE



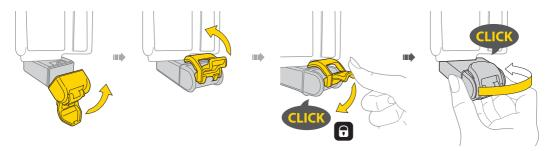






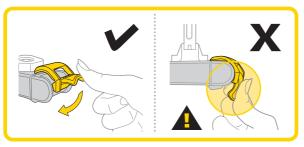


HOW TO CLOSE THE CASE



WARNING

- Periodically check that Ninja T components are still securely fastened to your bike.
- 2 Lubricate and maintain tool with Teflon° based lubricant as needed. To prevent rusting, keep tool dry.
- 3 Avoid bodily harm when closing the tool case.



SPARE PARTS





WARRANTY

2-year Warranty: All mechanical components against manufacturer defects only.

Warranty Claim Requirements

To obtain warranty service, you must have your original sales receipt. Items returned without a sales receipt will assume that the warranty begins on the date of manufacture. All warranties will be void if the product is damaged due to user crash, abuse, system alteration, modification, or used in any way not intended as described in this manual.

* The specifications and design are subject to change without notice.

Please contact your Topeak dealer with any questions. For USA customer service, call: 1-800-250-3068 www.topeak.com

* Teflon* is a registered trademark of DuPont

Copyright @ Topeak, Inc. 2015

M-TNJ-TR_TM-GB 12/15