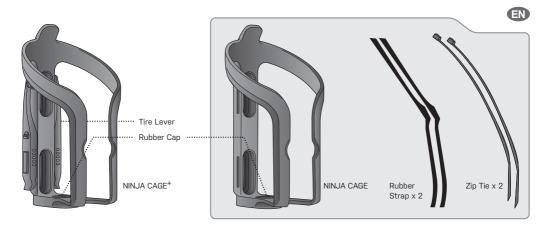


NINJA CAGE⁺ / NINJA CAGE

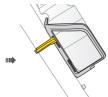


INSTALL NINJA CAGE ON SMALL FRAME



Insert Rubber Strap





Install Rubber Strap and Zip Tie as shown.

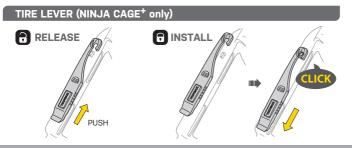
HOW TO COMBINE WITH OTHER NINJA CAGE SERIES PRODUCTS



Remove the Rubber Cap first.

Chooses from any of the Ninja T series tool cases, Ninja CO2 inflator or Ninja Pouch Road spare tube carrier for the ultimate combination.





SPARE PARTS 2 Tire Lever -93 Art no. TRK-T086

COMPATIBLE PRODUCTS

NINJA T MOUNTAIN

NINJA POUCH ROAD

Art no. TNJ-PR

Art no. TNJ-TM

NINJA T ROAD

Art nn. TNJ-TR

NINJA CO2

Art no. TNJ-CO2

WARRANTY

2-year Warranty: All mechanical components against manufacturer defects only.

Warranty Claim Requirements

To obtain warranty service, you must have your original sales receipt. Items returned without a sales receipt will assume that the warranty begins on the date of manufacture. All warranties will be void if the product is damaged due to user crash, abuse, system alteration, modification, or used in any way not intended as described in this manual.

* The specifications and design are subject to change without notice.

Please contact your Topeak dealer with any questions. For USA customer service, call: 1-800-250-3068 www.topeak.com

TOPEAK