

DEFENDER™ iGLOW TX (FRONT)



ROAD TIRE FITTING SIZE

Up to 700 x 44C

SPECIFICATION

Function: Constant / Blinking Bulb: 1 bright White LED
Battery: CR2032 x 2 pcs (included) Burn Time (approx): 50 hours (constant) 100 hours (blinking) Weight: 220 g / 7.76 oz (with batteries)

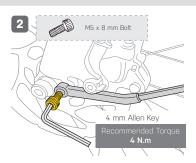
* Tools required: 3 & 4 mm Allen keys



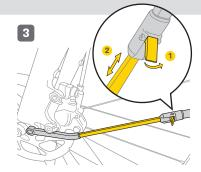
INSTALLATION



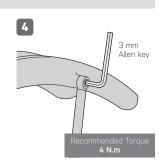
Hold the bolt nut and tighten the bolt at the same time.



Install the support legs on both sides.

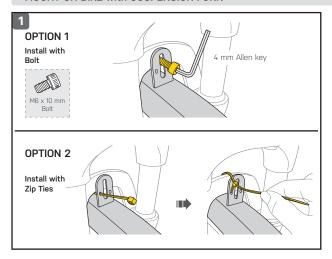


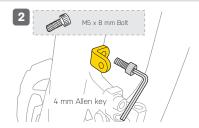
Lift the lever and adjust the support legs to proper length on both sides



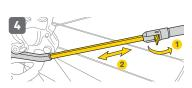
Tighten all bolts after installation is complete.

MOUNT ON BIKE with SUSPENSION FORK

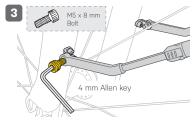




Install the L shape Fork Adapter as shown.



Lift the lever and adjust the support legs to proper length on both sides.



Install the support legs on both sides.

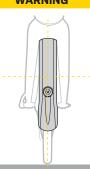


Tighten all bolts after installation is complete.

CHANGING BATTERY



WARNING



Make sure the fender is aligned with tire. Tighten all bolts after installation is complete.

Adjust DeFender™ for proper tire clearance. Improper angle or tire clearance may cause damage to DeFender or your bike and may cause bodily harm.

RECOMMENDED

Recommend to adjust the DeFender™ as close to the tire for better dirt coverage.



DEFENDER™ iGLOW TX (REAR)

FOR TREKKING BIKE ONLY

ROAD TIRE FITTING SIZE

Up to 700 x 44C

SPECIFICATION

Function: Constant / Blinking Bulb: 1 bright Red LED Battery: CR2032 x 2 pcs (included) Burn Time (approx): 50 hours (constant) 100 hours (blinking) Weight: 278 g / 9.80 oz (with batteries)

* Tools required: 3 & 4 mm Allen keys



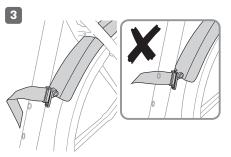
INSTALLATION



Pre-set the rear fender as shown.



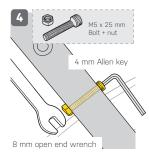
Install the support legs on both sides.



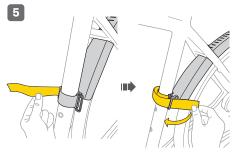
Ensure the hook and loop fastener will not interfere with water bottle holes.



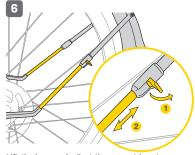
When the mounting position is confirmed, install the L shape Bracket in proper position.



Hold the bolt nut and tighten the bolt at the same time.



Install the fender with Hook and Loop Fastener as shown.



Lift the lever and adjust the support legs to proper length on both sides.



Tighten all bolts after installation is complete.

WARNING

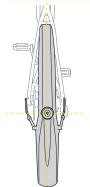
Adjust DeFender™ iGlow TX for proper tire clearance. Improper angle or tire clearance may cause damage to DeFender™ iGlow TX or your bike and may cause bodily harm.

RECOMMENDED

Recommend to adjust the DeFender™ iGlow TX as close to the tire for better dirt coverage.

ANGLE ADJUSTMENT

WARNING



Make sure the fender is aligned with tire. Tighten all bolts after installation is complete.

Adjust DeFender™ for proper tire clearance. Improper angle or tire clearance may cause damage to DeFender™ or your bike and may cause bodily harm.

WARRANTY

2-year Warranty: All mechanical components against manufacturer defects only. Batteries are not covered under any implied warranty.

Warranty Claim Requirements
To obtain warranty service, you must have your original sales receipt. Items returned without a sales receipt will saiss receipt, terms returned without a saiss receipt will assume that the warranty begins on the date of manufacture. All warranties will be void if the product is damaged due to user crash, abuse, system alteration, modification, or used in any way not intended as described in this manual.

* The specifications and design are subject to change without notice.

Please contact your Topeak dealer with any questions. For USA customer service, call: 1-800-250-3068 www.topeak.com